CONTROL VALVES

ZONE VALVES KVC SERIES



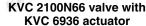
DESCRIPTION

The Kele KVC Series includes two- and three-way, hot and chilled water control valves and fail-in-place or power-fail return electric actuators. The unique cartridge design enables the valve to be piped mixing or diverting for the three-way valve, and either flow direction for the two-way valve. The actuator uses a unique twist-off mount for easy installation or servicing and is available with two-position, floating, or proportional control signals.

FEATURES

- Three-way mixing and diverting in one body
- Two-way bi-directional flow for simple installation
- Linear flow characteristics
- Easily replaceable seat cartridge
- Twist-on low power/long life actuator
- Manual override
- Fail-in-place or power-fail return actuator models
- Selectable power fail return direction models











Size 1/2", 3/4", 1", 1-1/4" **Control Signal** Two-position, floating, or proportional Cv Wiring 39" (99 cm) cable, 20 AWG 2-way 0.7, 13, 2.9, 3.2, 6.6 conductors Action

3-way 3.7, 6.6, 8.7, 9.2 Connections **FNPT**

Body Pattern 2-Way, 3-Way Flow Characteristic Linear

Leakage Rating ANSI Class IV (0.01% of Rated

Capacity)

Maximum Closeoff Pressure

60 psid (414 kPa)

Pressure Rating 300 psig (2069 kPa)

Materials Of Construction

Bronze valve body, stainless steel stem, Ryton and Noryl trim, Noryl and Ryton plastic actuator

housing

Media Compatibility Hot water, chilled water

Media Temperature Range

34° to 203°F (1° to 95°C) Supply Voltage 24 VAC @ 6 VA, 50/60 Hz 2-way

3-way

Stem spring up on actuator removal, stem up to close (bi-directional flow) Stem spring up on actuator removal,

stem up closes port A, stem down

closes port B

Actuator Mounting

Manual Override

Twist-lock mount with latch Combination override lever and

position indicator

Stroke Time

KVCx114 KVCx93x 6 seconds 120 seconds

Weight

Warranty

KVCxxx4 KVCxxx6 **Approvals**

0.9 lb (0.39 Kg)

1.1 lb (0.50 Kg)

1 year

KVC REPLACEMENT CARTRIDGES

CARTRIDGE	BODY	VALVE SIZE AND CV				
MODEL NO.	PATTERN	1/2"	3/4"	1"	1-1/4"	
VCZZ1100		3.2	4.7	6.6	7.1	
VCZZ1400	Two-	2.9	3.9	4.2	4.3	
VCZZ1500	way	0.7	0.8	0.8	0.8	
VCZZ1600		1.3	1.5	1.5.	1.5	
VCZZ6100	Three-way	3.8	6.6	8.7	8.7	

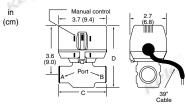
Note: 1000 Series cartridges fit all two-way bodies. 6000 Series cartridges fit all three-way bodies. Cartridge tool included with each cartridge.

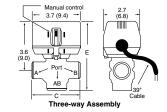
THREE-WAY VALVE FLOW CHARACTERISTICS Stem up Stem down В Common Common **Three-way Mixing or Diverting**

CONTROL VALVES

ZONE VALVES KVC SERIES



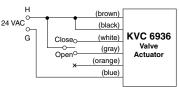




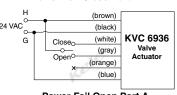
Two-way Assembly

TABLE 2. SPECIFICATIONS AND DIMENSIONS							
VALVE NUMBER	SIZE	PORT	Cv	C in (cm)	D in (cm)	E in (cm)	Weight
KVC2050N07	1/2"	two-way	0.7	3.87 (9.8)	4.37 (11.1)	_	1.2 lb (.54 Kg)
KVC2050N13	1/2"	two-way	1.3	3.87 (9.8)	4.37 (11.1)	-	1.2 lb (.54 Kg)
KVC2050N29	1/2"	two-way	2.9	3.87 (9.8)	4.37 (11.1)	4 0	1.2 lb (.54 Kg)
KVC2050N32	1/2"	two-way	3.2	3.87 (9.8)	4.37 (11.1)	10	1.2 lb (.54 Kg)
KVC2075N47	3/4"	two-way	4.7	3.7 (9.4)	4.45 (11.3)	h	1.8 lb (.80 Kg)
KVC2100N66	1"	two-way	6.6	3.7 (9.4)	4.45 (11.3)	_	2.1 lb (.95 Kg)
KVC2125N71	1-1/4"	two-way	7.1	4.3 (11.0)	4.6 (11.8)	_	2.2 lb (1.0 Kg)
KVC3050N37	1/2"	three-way	3.7	3.7 (9.4)	_	5.34 (13.6)	1.4 lb (.61 Kg)
KVC3075N66	3/4"	three-way	6.6	3.7 (9.4)	_	5.12 (13.0)	1.5 lb (.68 Kg)
KVC3100N87	1"	three-way	8.7	3.7 (9.4)	_	5.35 (13.6)	1.6 lb (.70 Kg)
KVC3125N92	1-1/4"	three-way	9.2	4.3 (11.0)	_	5.6 (14.2)	2.35 lb (1.07 Kg)

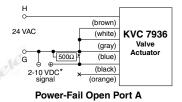




Power-Fail Close Port A



Power-Fail Open Port A



(brown) 24 VAC (white) KVC 7936 Valve Actuator (gray) **4**500Ω (blue) 9 ⊕— 2-10 VDC* signal (black) (orange) Use 500Ω resistor when signal is 4-20 mA

Power-Fail Close Port A (see Flow Characteristics Table)

External contro	Port "A" closed (brown) Open (black)	KVC 8114 Valve Actuator	
External control Compared to the control of the co	Open (brown) (black)	KVC 6934 KVC 2114 Valve Actuator	(el
HO 24 VAC Proportional	(brown) 500Ω* (black)	KVC 7934 Valve Actuator	

ORDERING INFORMATION

	VALVE				
MODEL	DESCRIPTION				
KVC2	Two-way zone valve w/ female NPT connections				
KVC3	Thre	Three-way zone valve w/female NPT connections			
\ <u>-</u>	VAL	VALVE SIZE			
	050 1/2"				
	075 3/4"				
	100 1"				
	125 1-1/4"				
	Cv CAPACITY				
			2-Way	3-Way	Valve Size
		N07	0.7	-	1/2"
		N13	1.3	-	1/2"
		N29	2.9	-	1/2"
		N32	3.2	-	1/2"
		N47	4.7	-	3/4"
		N66	6.6	6.6	1"
		N71	7.1	-	1-1/4"
		N37	-	3.7	1/2"
		N87	-	8.7	3/4"
		N92	-	9.2	1-1/4"
<u></u>					
KVC2	50	N07	Example:	KVC2050N	107

NOTE: Order Valve Body and Actuator Separately

ACTUATOR							
MODEL	DES	SCRI	CRIPTION				
KVC	Twi	ist o	st on actuator				
	co	NTROL					
	81	Two-position, three-wire, SPST, 6 second timing					
	21	Two-position, three-wire, SPDT, 6 second timing Floating, three-wire, 120 second timing					
	69						
	79	Proportional, 2-10 VDC control, 120 second timing					
		ACTION					
		14 Two-position (KVC81 and KVC21 Only)					
		34 Fail in place (KVC69 and KVC79 Only)					
		36 Power-fail return (KVC69 and KVC79 Only)					

KVC 81 14 Example: KVC8114

RELATED PRODUCTS

SSTAG Stainless steel tag on bead chain, 1" x 2" dogtag, custom engraved per order